
DSIC Series

Surface Mount DIP SW

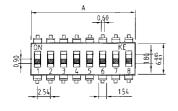


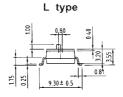


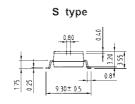
Features

- All materials are UL 94V-0 grade, high temperature resistance plastic.
- Twin contact design to ensure stable contact.
- Gold-plated contact to ensure low contact resistance,
 Tin plated terminals to prevent contamination during soldering.

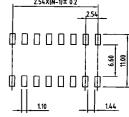
Dimensions (unit: mm)

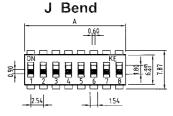


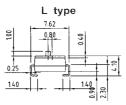


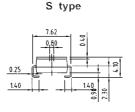


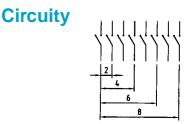












Dimension A:

No. of Positions		2	3	4	5	6	
	mm		7.62	10.16	12.7	15.24	
A	inch	0.2	0.2 0.3 0.4		0.5	0.6	
No. of Positions		7	8	9	10	12	
	mm	17.78	20.23	22.86	25.4	30.48	
Α	inch	0.7	0.8	0.9	1.0	1.2	

<u>Material</u>

Part Name	Material	Finished			
Base	PPS UL94 V0	Black			
Cover	PPS UL94 V0	Black			
Actuator	Nylon UL94 V0	White			
Movable	Copper Alloy	Gold/Tin			
Terminal Contact	Brass	Gold/Tin			
Terminal	Brass	Gold/Tin			

Ratings:

Contact Rating

Switching : 25mA at 24VDC Non-Switching : 100mA at 50VDC

Contact Resistance

 $\begin{array}{ll} \text{Initial} & : 50 \text{m}\Omega \text{ Max} \\ \text{After life} & : 100 \text{m}\Omega \text{ Max} \\ \end{array}$

 Insulation Resistance
 : 100mΩ Max, Min at 100VDC

 Dielectric Strength
 : 500VAC for 60 seconds

 Switch Capacitance
 : 5pF Max at 1MHZ

 Operation Temperature
 : -30°C to +85°C

 Storage Temperature
 : -40°C to +85°C

Mechanical & Processing

Operation Force : 1000gf Max

Mechanical Life : 3000 cycles operations
Resistance to Soldering : 250°C ±10°C for 10 seconds

Switch Operation and Taping

- 1. Use Tweezers or ball point pen for operation
- 2. Flux cleaning should be done without removing the Tape.
- 3. If the Tape is removed, it adhered less than before when it is placed back on, possibly causing flux inflow.
- 4. Sealed switches withstand aqueous, detergent and isopropyl alcohol washing.



Environmental

Gold Testing

Switches under temperature at -40°C±2°C for 96 hours

Dry Heat Testing

Switches under temperature at 85°C±2°C for 96 hours

Humidity

Per MIL-STD-202F, Method 103B, Test Condition B:

There shall be no evidence of corrosion and the insulation resistance shall be no less than 100 megaohms.

Vibration:

Per MIL-STD-202F, Method 204D, Test Condition A:

There shall be no opening of closed contacts or closing of open contacts in excess of 10 microseconds.

Shock:

Per MIL-STD-202F, Method 213B, Test Condition A:

There shall be no opening of closed contacts or closeing of open contacts in excess of 10 microseconds.

Thermal Shock:

Per MIL-STD-202F, Method 107G, Test Condition A:

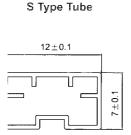
There shall be no evidence of physical damage or permanent change in electrical characteristics.

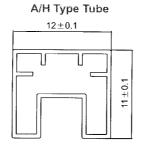
Salt-Spray Test

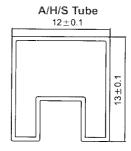
Per MIL-STD-202F, Method 101D, Test Condition B:

There are under 35±2°C in temperature and 5±1% salt-water concentration for 48±1 hours.

Packing Specifications

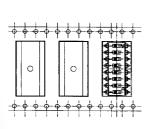


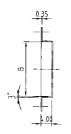


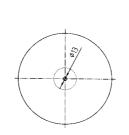


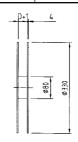
Unit: Piece/per Tube

Package	Pole	2	3	4	5	6	7	8	9	10	12
Tube	Q'TY	100	66	50	40	33	28	25	22	20	16
Tube	Q'TY	83	58	42	35	30	26	23	20	18	15









Unit: Piece/per Reel

Package	Pole	2	3	4	5	6	7	8	9	10	12
Reel	Q'TY	1,000	1,000	1,000	1,000	1,000	1,000	1,000	1,000	1,000	1,000